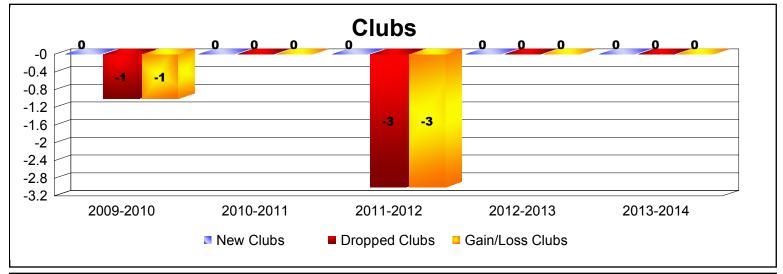
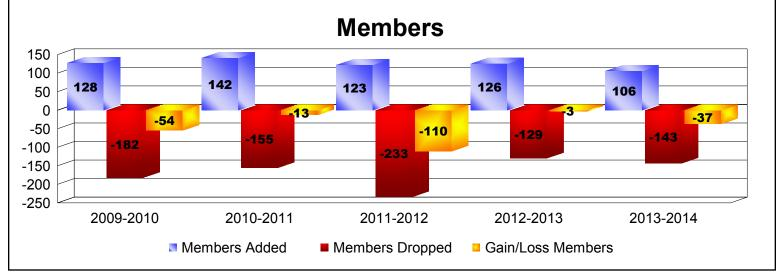
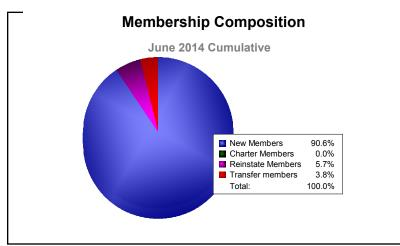
District 25 G

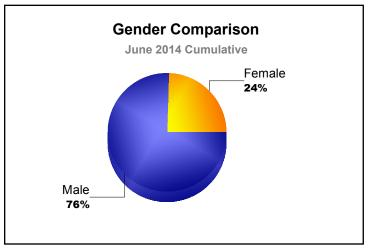
As of June 2014 Cumulative

Year	New Clubs	Dropped Clubs	Gain/ Loss Clubs	New Members	Charter Members	Reinstate Members	Transfer Members	Total Member Added	Total Members Dropped	Gain/ Loss Members
2009-2010	0	-1	-1	118	0	5	5	128	-182	-54
2010-2011	0	0	0	127	0	8	7	142	-155	-13
2011-2012	0	-3	-3	91	0	3	29	123	-233	-110
2012-2013	0	0	0	110	0	8	8	126	-129	-3
2013-2014	0	0	0	96	0	6	4	106	-143	-37
Average	0	-1	-1	108	0	6	11	125	-168	-43









MBR0065 Page 1 of 1 9/2/2014 12:28:50PM